

CDMA/UMTS University Technical Training Sessions For CTIA Wireless 2005

80-W0327-1 Rev A



Export of this technology may be controlled by the United States Government. Diversion contrary to U.S. law prohibited.

QUALCOMM is a registered trademark and registered service mark of QUALCOMM Incorporated. gpsOne and repeaterOne are trademarks of QUALCOMM Incorporated.

cdma2000[®] is a registered certification mark of the Telecommunications Industry Association. Used under license. All other trademarks and registered trademarks are the property of their respective owners.

Material Use Restrictions

These written materials are to be used only in conjunction with the associated instructor-led class. They are not intended to be used solely as reference material.

No part of these written materials may be used or reproduced in any manner whatsoever without the written permission of QUALCOMM Incorporated.

Copyright © 2005 QUALCOMM Incorporated. All rights reserved.

QUALCOMM Incorporated 5775 Morehouse Drive San Diego, CA 92121 U.S.A.

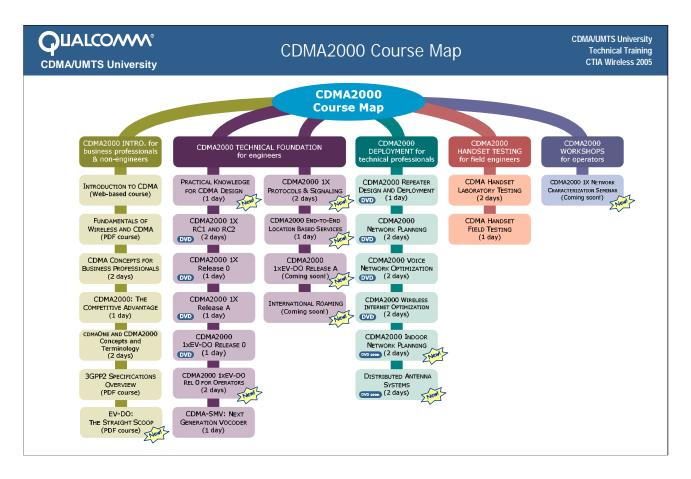


CDMA/UMTS University

CDMA/UMTS University is the Technical Training division of QUALCOMM Incorporated, the wireless technology leader.

Whether your area of interest is CDMA2000 or WCDMA (UMTS), we have courses to increase your understanding of the technology, its optimum design, and how it operates in real-world networks.

All courses are taught by domain experts from QUALCOMM, including the engineers who helped develop the CDMA technology.

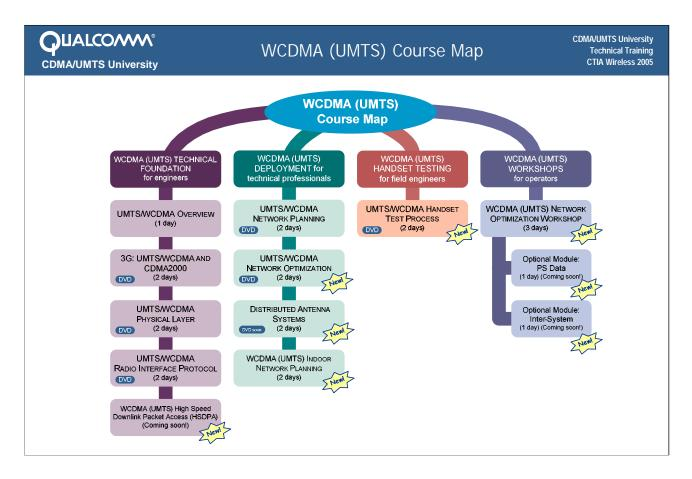


CDMA University courses cover a wide range of CDMA2000 subjects and users:

- **Introductory** courses for business professionals and non-engineers (many introductory courses are available as free PDFs that you can download from the Web)
- Foundation courses for engineers
- Network Deployment courses for technical professionals
- Handset Testing courses for field engineers
- Workshops for operators



To learn more about CDMA University, see CDMA course listings, or sign up for classes, go to **www.cdmauniversity.com/cdma/**.




UMTS University courses cover a wide range of WCDMA (UMTS) subjects and users:

- Technical Foundation courses for engineers
- Network Deployment courses for technical professionals
- Handset Testing courses for field engineers
- Workshops for operators



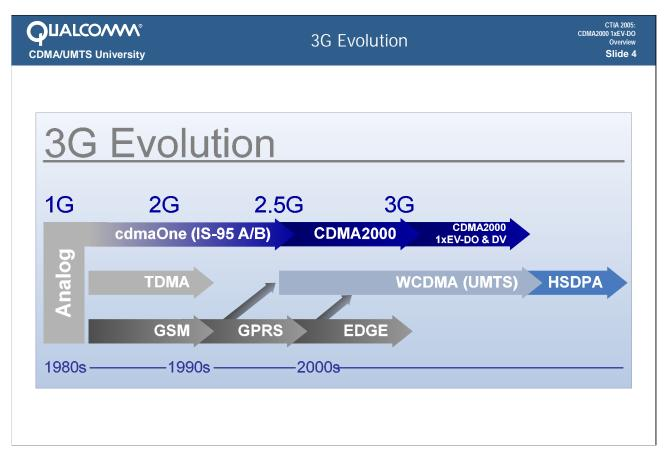
To learn more about UMTS University, see UMTS course listings, or sign up for classes, go to **www.cdmauniversity.com/umts/**.

CDMA/UMTS University	CDMA.HELP / UMTS.HELP		CDMA/UMTS University Technical Training CTIA Wireless 2005		
	CDMA.HELP@QUALCOMM.COM				
	UMTS.HELP@QU	JALCOMM.COM			
- Fmai	hotling to appint our CDMA		huide		
• Emai	I notline to assist our CDIMA	and UMTS customers world	dwide.		
 Experienced CDMA or UMTS engineers in our Engineering Services Group will answer your technical questions on topics including: 					
-	 Industry Standards 	 Network Planning 			
-	 Infrastructure Design 	 Network Optimization Test Engineering 			
-	 Voice Quality 				
-	 System Design 	 Training 			



CDMA/UMTS University	CDMA2000 1xEV-DO Overview	CTIA 2009 CDMA2000 1xEV-D Overvier Slide
CDMA200	0 1xEV-DO Overview	
	MM kicks off this technical training series with a overview of the EV-DO wireless broadband gy.	
low-cost speed wir of 300-60 2.4 mbps	(IS-856) is optimized for high-performance and packet data services. It is a revolutionary high reless data technology providing user data speeds 00 kbps over cellular, accommodating bursts up to 5 – including the latest revision to support even ata rates and lower latencies.	



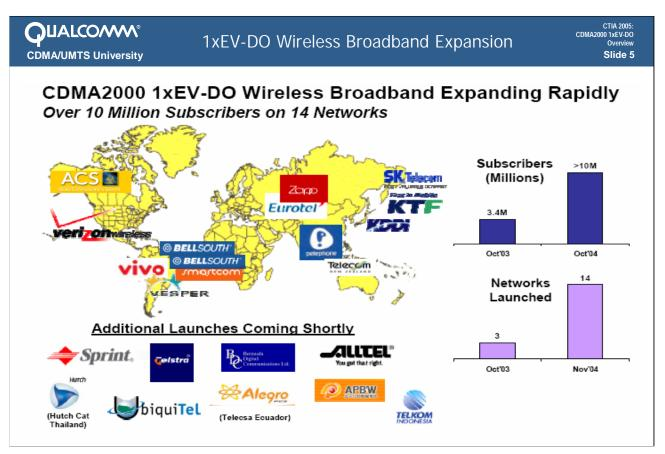


3G Evolution

An older, but more detailed version of this chart can be found at:

www.itu.int/osg/imt-project/docs/What_is_IMT2000-2.pdf

Note that the term "3G" is not formally defined.



1xEV-DO Wireless Broadband Expansion

For the most up-to-date version of this data, see:

www.3gtoday.com/operators/index.html



1xEV-DO Roadmap

For the most current updates to this data, see:

www.qualcomm.com/ir/presentations.html

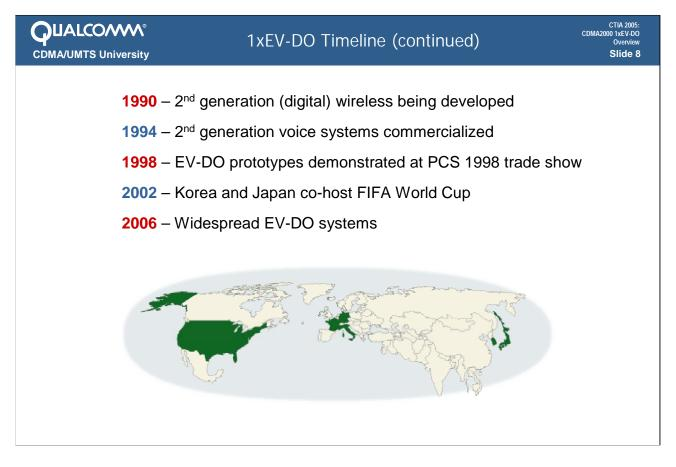
QUALCOMM [®] CDMA/UMTS University	1xEV-DO Timeline	CTIA 2005: CDMA2000 1xEV-DO Overview Slide 7
	1990 - Italy	
	1994 - USA	
	1998 - France	
	2002 - Korea & Japan	
	2006 - Germany	

1xEV-DO Timeline

These dates are actually those of the FIFA World Cup competitions.

How does this relate to EV-DO?

EV-DO was commercial in 2002 in South Korea when they co-hosted the event with Japan.

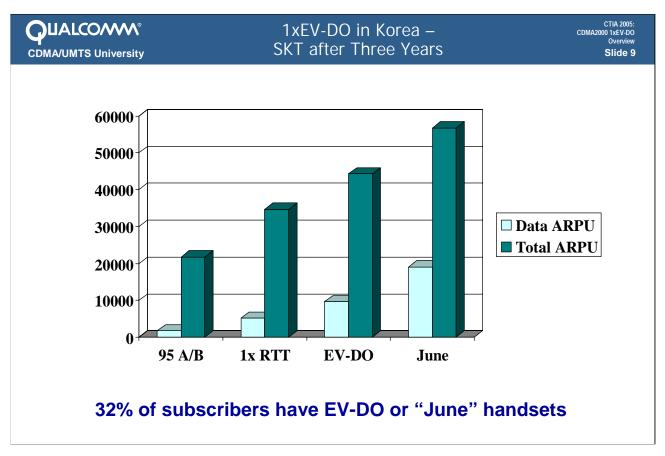


1xEV-DO Timeline (continued)

- The EV-DO development can be traced back to 1996.
- Working prototypes were publicly shown in 1998.
- By 1999, large demonstrations of an over-the-air network loaded with working terminals were presented.
- In 2000, the IS-856 Air Interface specification was adopted and published.
- By 2001, commercial ASICs were available.
- Currently, there are over 10 million EV-DO subscribers around the world.

CDMA/UMTS University

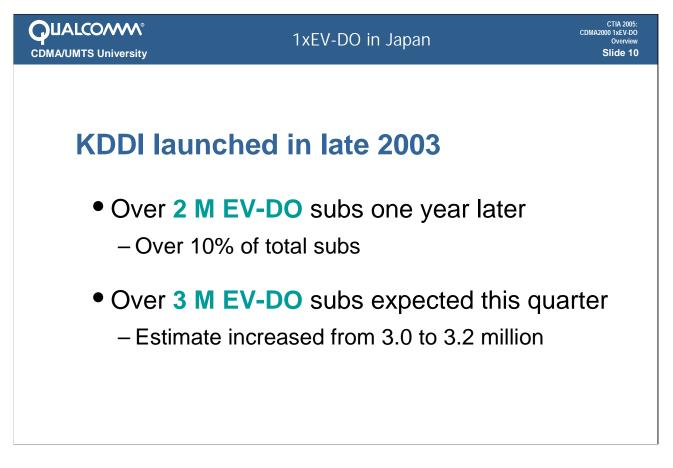
CDMA2000 1xEV-DO Overview



EV-DO in Korea

The source of this graph is:

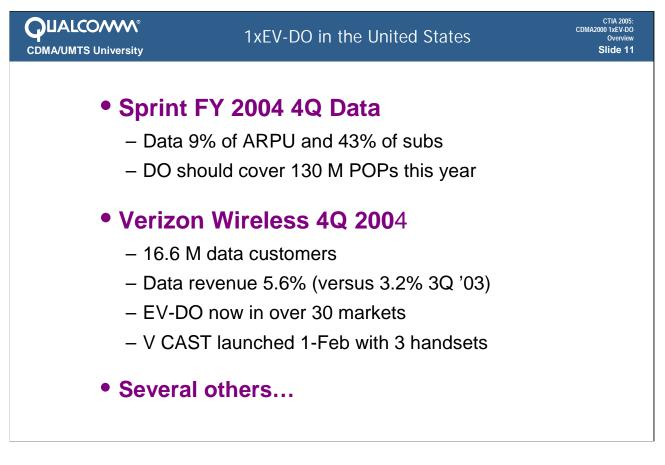
www.sktelecom.com/english/down/UBS_SKT.pdf



EV-DO in Japan

The source of this information is:

www.kddi.com/english/corporate/ir/presentation/pdf/kddi_050127_e_main.pdf



1xEV-DO in the United States

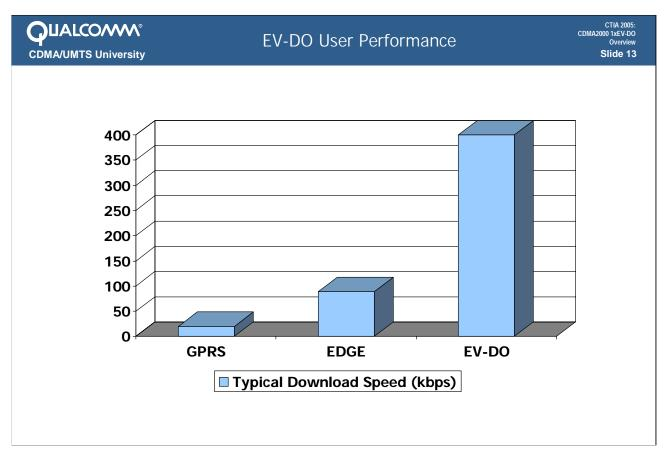
This information is from Sprint and Verizon investor reports.

	V	CTIA 2005: CDMA2000 1xEV-DO Overview Slide 12	
		and the second	

Handsets

For the most recent updates, see:

www.3gtoday.com/devices/DevicesByTechnology.html#CDMA2000%201xEV-DO



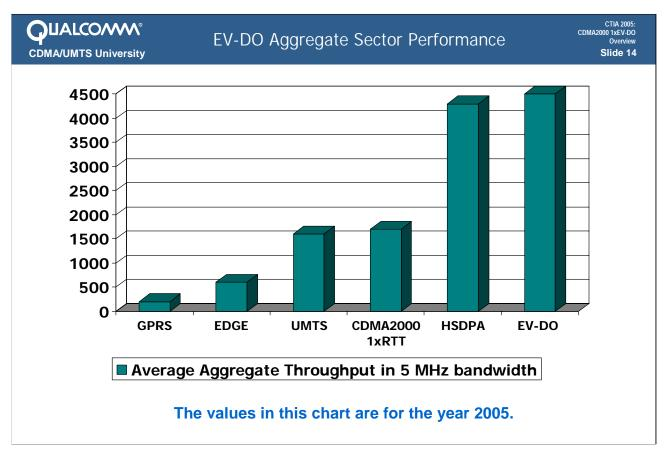
1xEV-DO User Performance

This graph depicts the download time for a 1 megabyte file.

The data shown here is from Exhibit 1 of Cingular's March 18th, 2004 Form 603 Filing to the FCC.

CDMA/UMTS University

CDMA2000 1xEV-DO Overview



EV-DO Aggregate Sector Performance

The source of this information is Figure 2 in the following document:

www.cdg.org/resources/white_papers/files/Universal_Services_10-28-04.pdf

	ncements in HRPD Rev A CDMA2005: CDMA2005: CDMA2005 IXEV-DO VEV-DO Rev A) Slide 15
 Enhanced Reverse link support Maximum sped of 1.8 Mbps Shorter frames Higher capacity Forward link enhancements Higher peak data rate of 3.1 Mbps Smaller packet sizes (128, 256, and 512 bits) Multi-user packets Improved slotted mode Shorter slot cycle for reduced activation time Subsynchronous control channel for enhanced standby time 	 Enhanced multi-flow packet data application Reverse link MAC enhancements for QoS Data Source Control (DSC) for seamless cell selection Enhanced Generic Attribute Update protocol

Major Enhancements in HRPD Rev A

The source of this data is:

ftp://ftp.3gpp2.org/TSGC/Working/2005/2005-01/TSG-C-2005-01-Vancouver/WG3/C30-20040607-022R1%203GPP2_TSG-C%20Overview-IA450-040615_5.ppt

CDMA/UMTS University

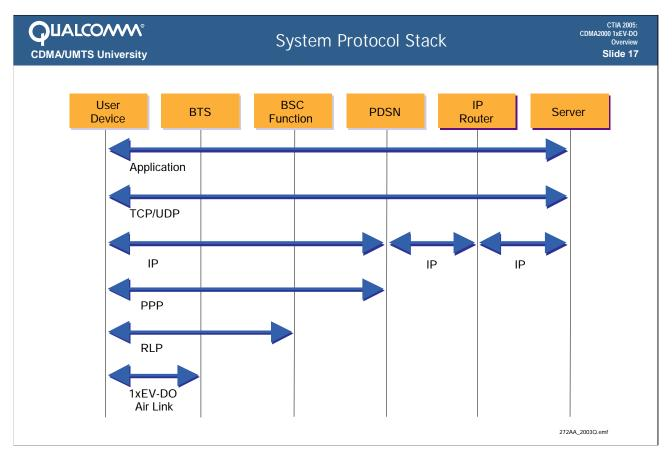
CDMA2000 1xEV-DO Overview

QUALCOMM° CDMA/UMTS University	Enł	nancements	s added to EN	/-DO in Rev. A	CTIA 2005: CDMA2000 1xEV-DO Overview Slide 16
	Control Plane	(Ray) (Napper)	IP/Port2 Re	ites (TFTs) svID 1 svID 2 svID 3	
	Flow Control Protocol Location Update Protocol	Data Over Signaling ResvID 1 Res	UP W2 VID2 VID3	Application Layer	
		Stream Or S	Virtual itream rotocol	Stream Layer	
	SMP, AMP, SCP			Session Layer	
	Idle State Protocol or Enhanced Idle State Protocol, ALMP, ISP, PCP, Route Update Protocol, OMP, CSP			Connection Layer	
	Security Protocol for Exchange Trobool or Protocol, Default Encryption Protocol or AES Encryption Protocol Protocol, Default		Security Layer		
		MAC MAC Protocol Or Or	Reverse C MAC Orotocol Or	MAC Layer	
		CC MAC AC MAC	hanced prward C MAC rotocol C MAC Protocol C MAC Protocol	Subtype3 Reverse TC MAC Protocol	
		Subtype 0 (Legacy) PHY	or Subtype 1 PHY Or (Release A) PHY	Physical Layer	

Enhancements added to EV-DO in Rev A

The source of this graph is:

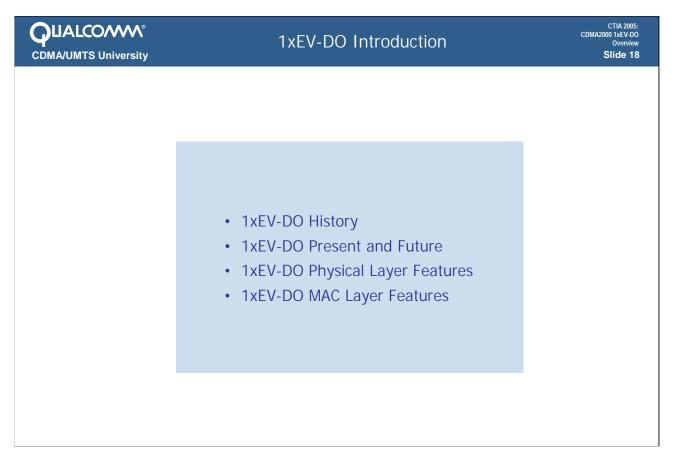
ftp://ftp.3gpp2.org/TSGC/Working/2005/2005-01/TSG-C-2005-01-Vancouver/WG3/C30-20040607-022R1%203GPP2_TSG-C%20Overview-IA450-040615_5.ppt

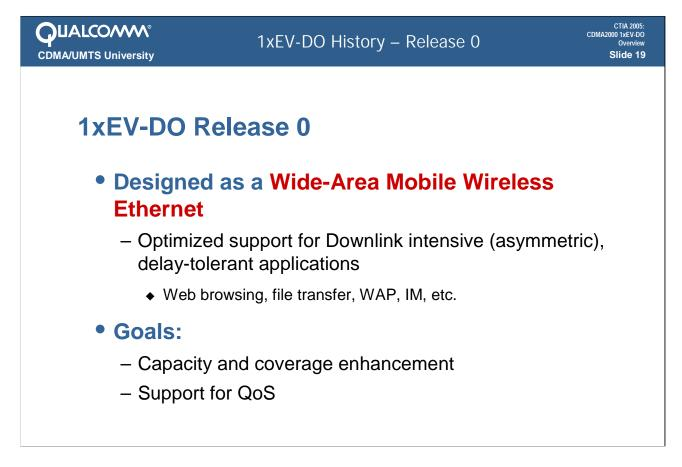


System Protocol Stack

This figure shows the typical protocol stack for a 1xEV-DO system. Only the 1xEV-DO air link and RLP are specific to 1xEV-DO. The other protocols (PPP, IP, TCP, and User Datagram Protocol [UDP]) are based on Internet Engineering Task Force (IETF) standards.

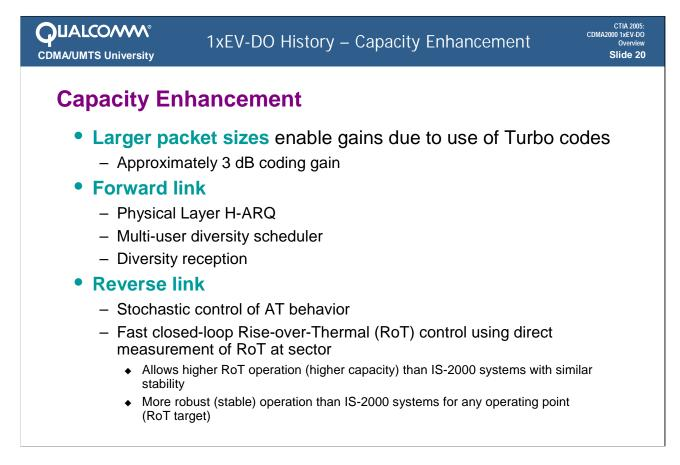
Do not confuse the seven layers inside EV-DO with the classic, seven layer OSI networking model. The EV-DO layers are down at the Physical and Data Link layers.

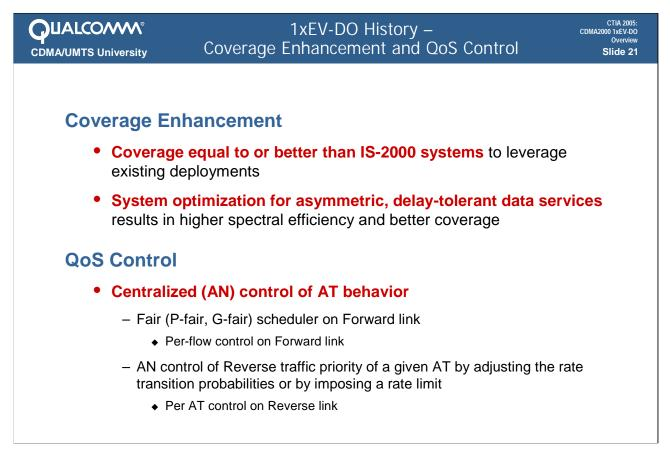


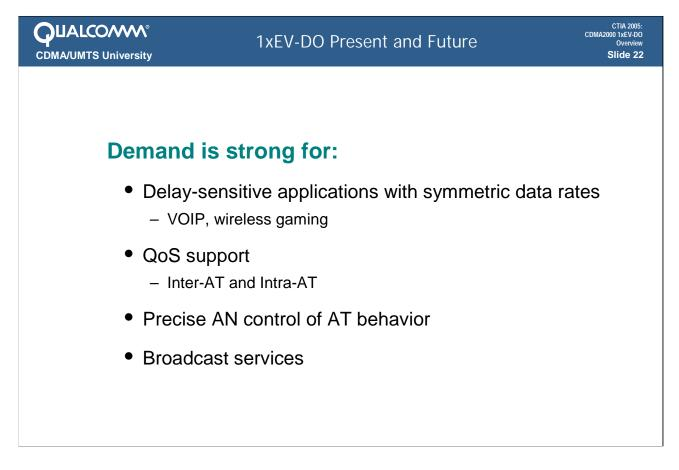


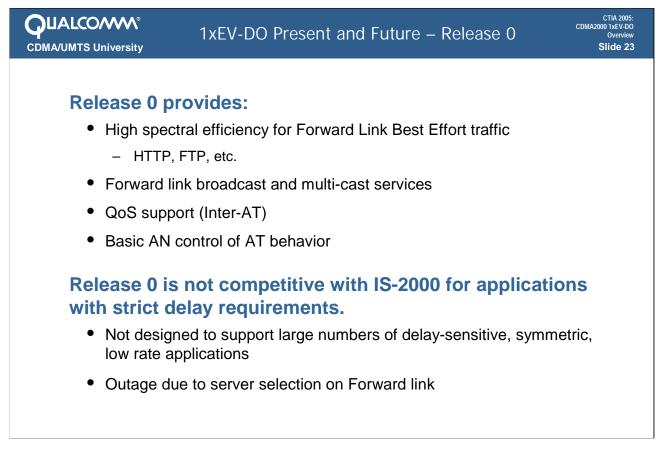
1xEV-DO History – Release 0

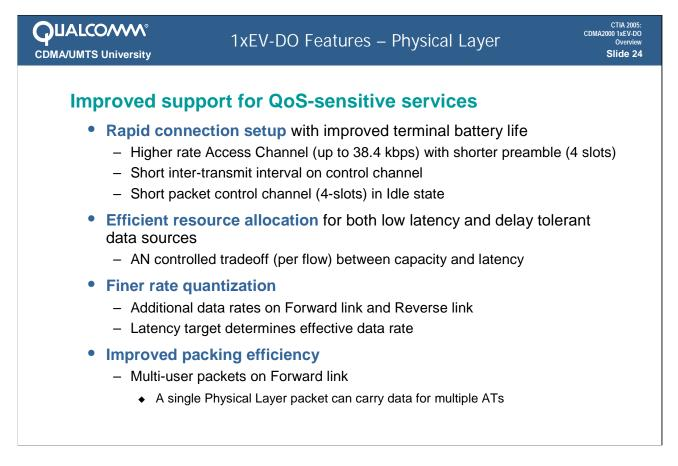
Remember, this was designed way back in the late 20th Century!

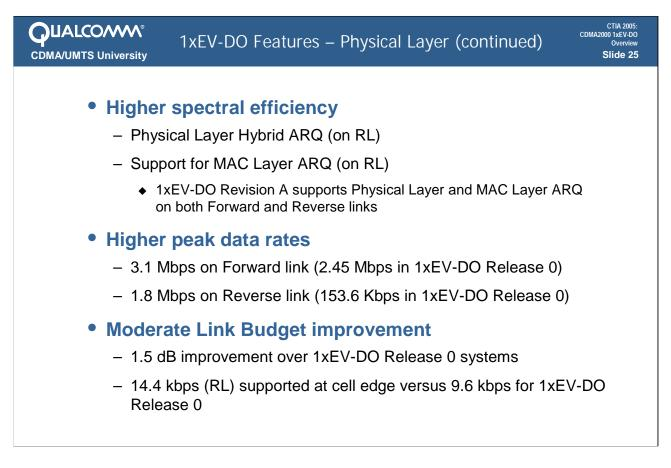


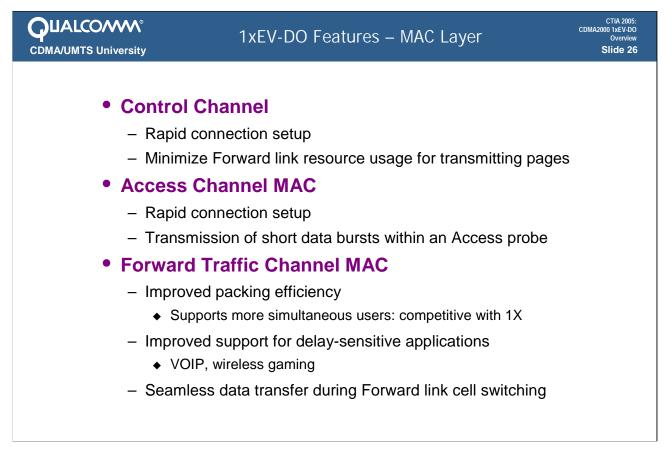






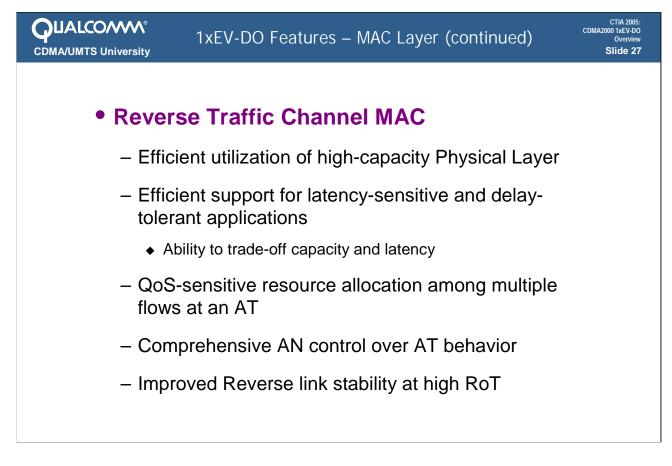






1xEV-DO Features – MAC Layer

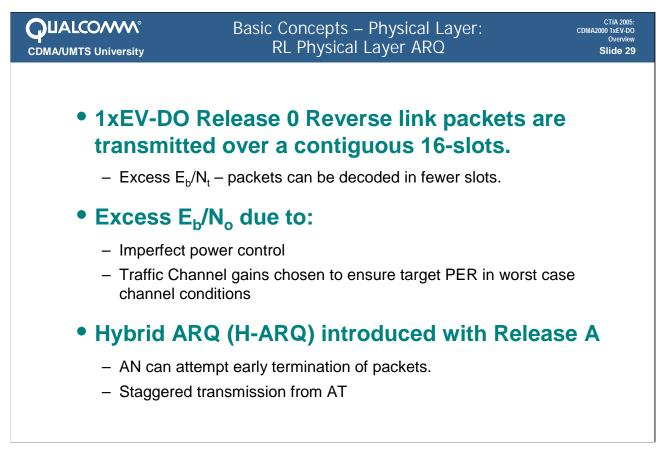
EV-DO has always supported sub-second connection setup. With EV-DO Revision A, many additional enhancements have been added.



1xEV-DO Features – MAC Layer (continued)

RoT is the *Rise over Thermal* – the fundamental limit on Reverse link capacity.





Reverse Link Physical Layer ARQ

The EV-DO slot time is 1.67 milliseconds.

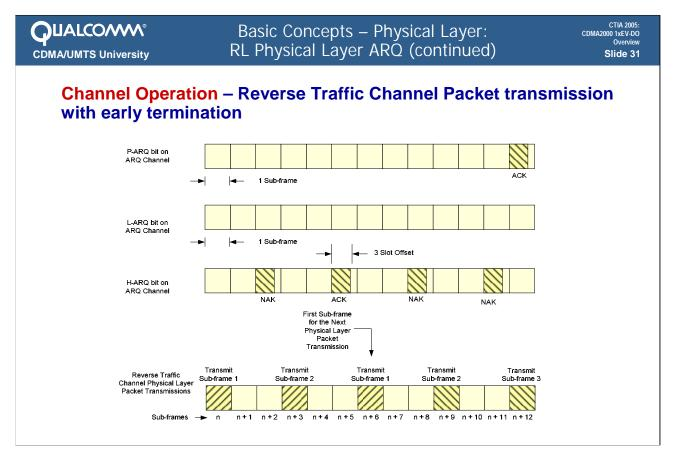
The initial release of EV-DO used Reverse link frames that were always 26.67 milliseconds in length.

CDMA/UMTS University	Basic Concepts – Physical Layer: RL Physical Layer ARQ (continued)	CTIA 2005: CDMA2000 1xEV-DO Overview Slide 30
 increments Transmission te AN soft-combine Until packet sud packet are transmission ARQ bits transmission Design simplicities Latency requires The FL MAC chainadequate to transmission 	ccessfully decodes OR maximum number of sub-packe smitted. hitted on the FL MAC channel ty	er is ty (RA)
 Excess E_b/N_o d H-ARQ to termi 	er control along with H-ARQ ue to decimated power control is used advantageously inate packets early. erence variance may lead to improved overhead chann	-

Reverse Link Physical Layer ARQ (continued)

In EV-DO Revision A, a Reverse link subpacket can be completed in under 8 milliseconds.

The added bits to support H-ARQ on the Reverse link need to be transmitted on the Forward link. These are shared with the Reverse Power Control (RPC) bits.

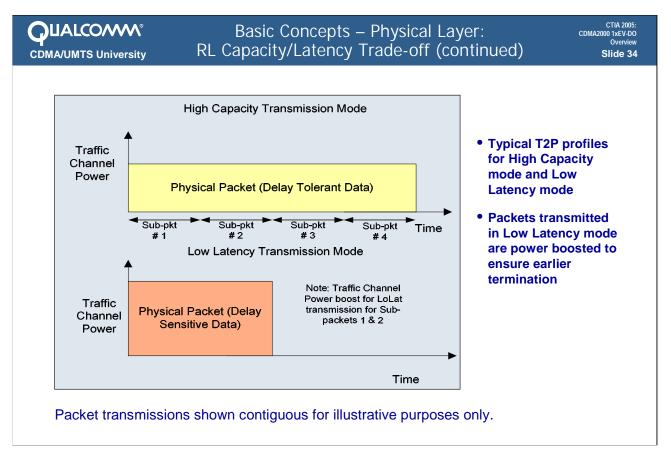


CDMA/UMTS University	Basic Concepts – Physical Layer: RL Physical Layer ARQ (continued)	CTIA 2005: CDMA2000 1xEV-DO Overview Slide 32
 Slower pow higher Pilot However, a and H-ARC 	ver control sometimes results in	a ontrol

CDMA/UMTS University

CDMA2000 1xEV-DO Overview

CDMA/UMTS University	Basic Concepts – Physical Layer: RL Capacity/Latency Trade-offCTIA 2005: CDMA2000 1xEV-DO OVERVIEW Slide 33			V-DO rview		
Controlling the number of subpackets of transmission required to ensure a target PER	Payload Size (bits)	After 4 slots	After 8 slots	Rate (kbp After 12 slots	After 16 slots	
provides control on the Physical Layer latency and capacity.	128 256 512	19.2 38.4 76.8	9.6 19.2 38.4	6.4 12.8 25.6	4.8 9.6 19.2	
 Longer latency target: Higher capacity and larger delay 	768 1024 1536	115.2 153.6 230.4	57.6 76.8 115.2	38.4 51.2 76.8	28.8 38.4 57.6	
 Shorter latency target: Lower capacity and lower delay 	2048 3072 4096	307.2 460.8 614.4	153.6 230.4 307.2	102.4 153.6 204.8	76.8 115.2 153.6	
	6144 8192 12288	921.6 1228.8 1843.2	460.4 614.4 921.6	307.2 409.6 614.4	230.4 307.2 460.8	



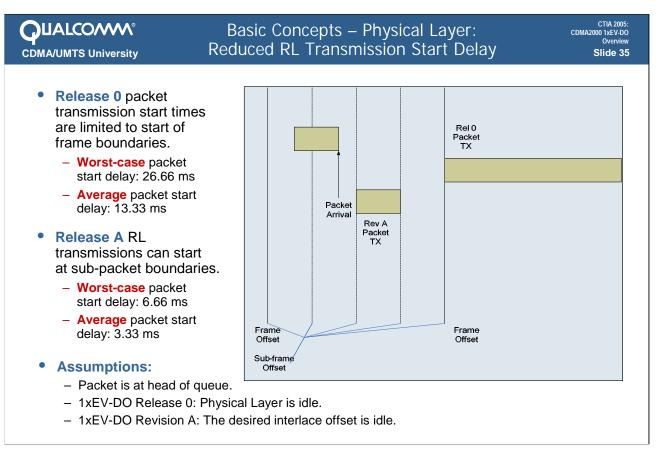
RL Capacity/Latency Trade-off

T2P refers to controlling the relative power of the Data Channel (traffic) compared to the Pilot Channel.

The subpackets are actually spaced out long enough for the H-ARQ operation to function as shown on the earlier slide.

CDMA/UMTS University

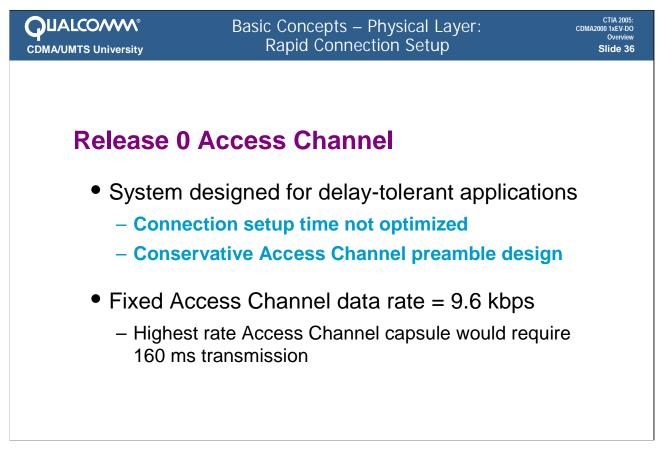
CDMA2000 1xEV-DO Overview

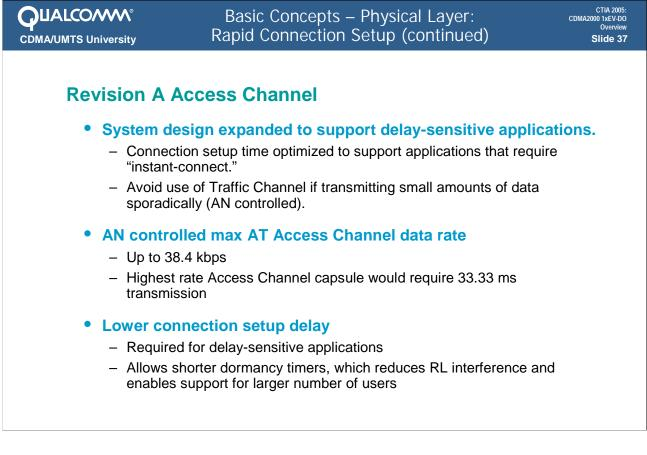


Reduced RL Transmission Start Delay

This assumes:

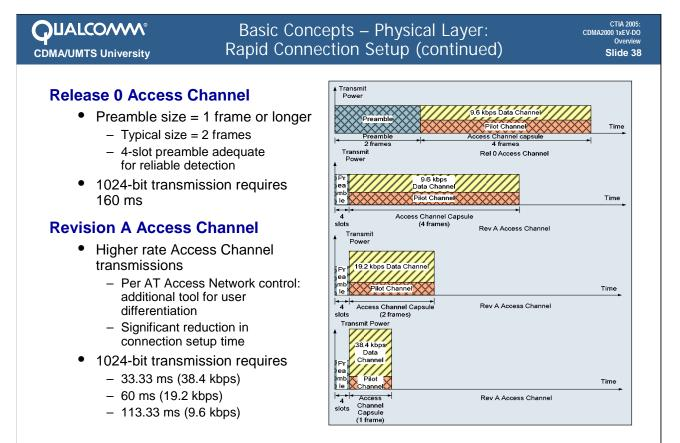
- Packet is at head of queue
- 1xEV-DO Release 0: Physical Layer is idle
- 1xEV-DO Revision A: The desired interlace offset is idle

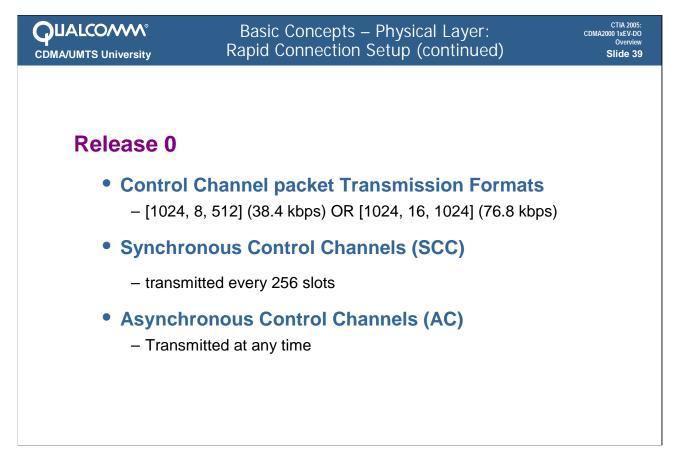




CDMA/UMTS University

CDMA2000 1xEV-DO Overview

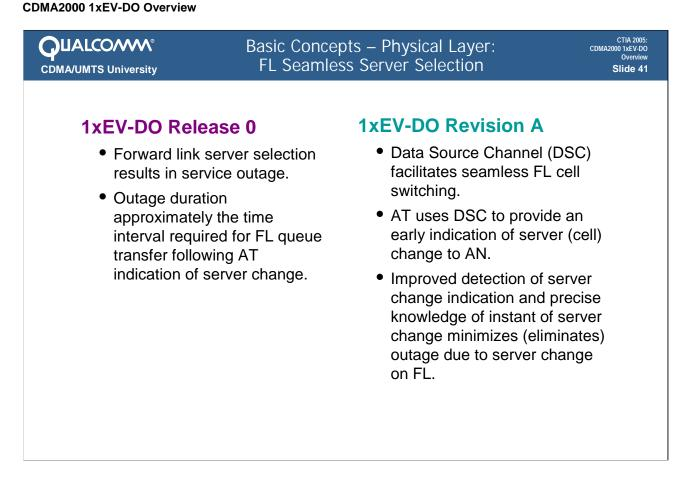




Rapid Connection Setup

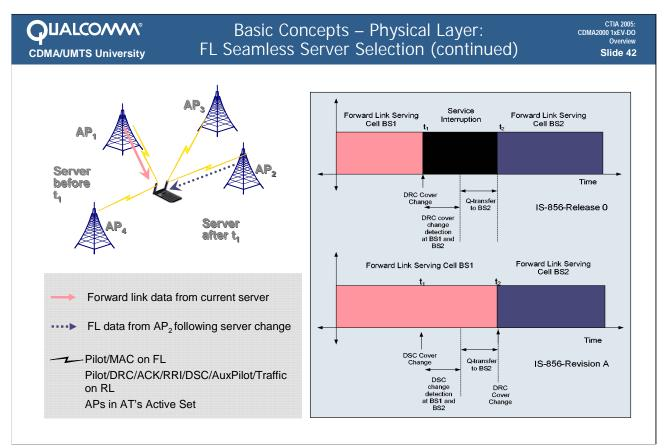
EV-DO Release 0 supported one of two rates for the Control Channel: 38.4 or 76.8 kbps.

Basic Concepts – Physical Layer: Rapid Connection Setup (continued)	CTIA 2005: CDMA2000 1xEV-DO Overview Slide 40
ontrol Channel packets + Short packets 024], [256, 4, 1024], OR [512, 4, 1024]	
ontrol Channel packets allow significantly lower transmit delay 4 slots; Typical value = 64 slots de-off between connection setup time and battery life.	
packing efficiency kets transmitted using SCC to a terminal in Idle state.	
utilization of Forward link resources backet provides E_b/N_o margin. e usage = 4-slots compared to 16 slots for 38.4 kbps SCC	or AC.
tem access to get quick access into the system and obtain control sig n. delay-sensitive applications.	naling
	Rapid Connection Setup (continued) ontrol Channel packets + Short packets 24], [256, 4, 1024], OR [512, 4, 1024] ontrol Channel packets allow significantly lower transmit delay 4 slots; Typical value = 64 slots de-off between connection setup time and battery life. packing efficiency Kets transmitted using SCC to a terminal in Idle state. utilization of Forward link resources Packet provides E_b/N_o margin. e usage = 4-slots compared to 16 slots for 38.4 kbps SCC tem access to get quick access into the system and obtain control sign.



FL Seamless Server Selection

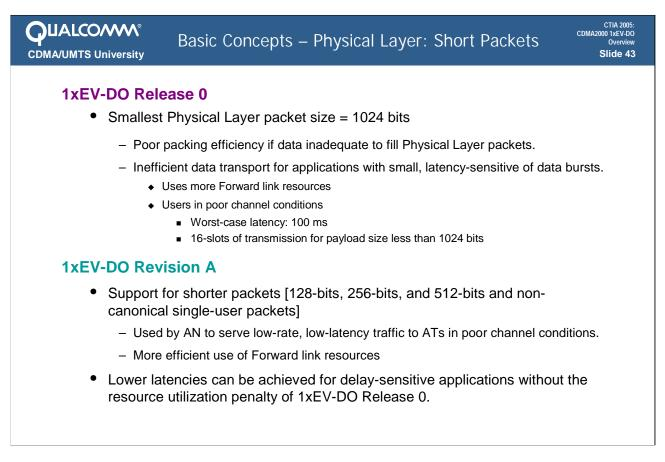
The Data Source Channel (DSC) is a key enhancement in EV-DO Revision A.

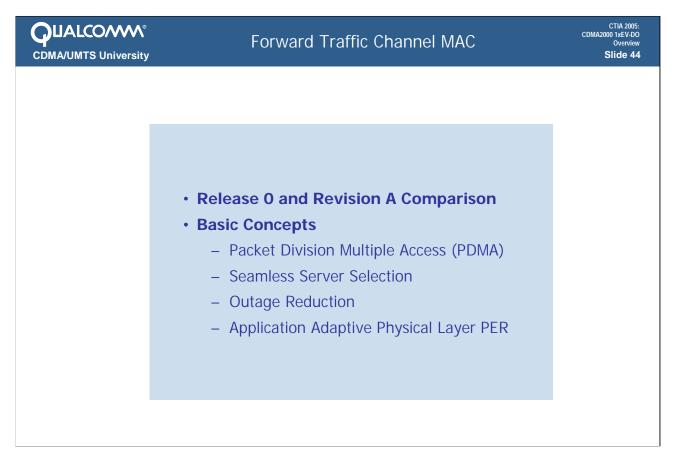


FL Seamless Server Selection (continued)

This slide shows the improved sever selection (Forward link handoff) with EV-DO Revision A.

There are several other important points to notice. Although the Forward link data traffic is sent from only one sector at a time, the forward MAC channel is transmitted from every sector in the terminal's current Active Set. This supports the Reverse Power Control (RPC) bits that control the terminal transmit power.





Forward Traffic Channel MAC

Now we will move up one layer to the MAC layer.

CDMA/UMTS University

Forward Traffic Channel MAC – Release 0 versus Revision A

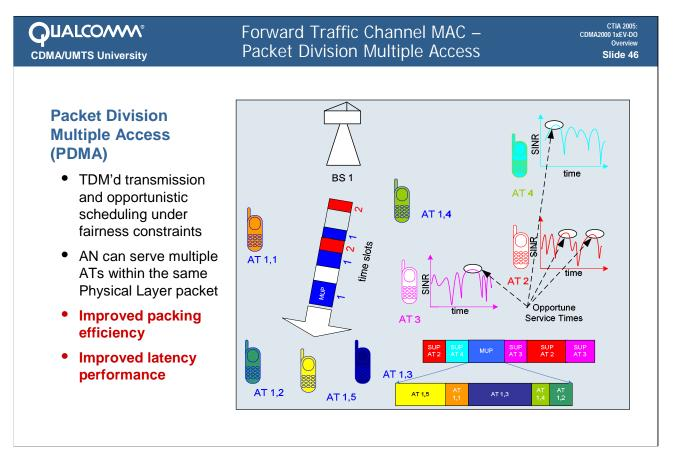
CTIA 2005: CDMA2000 1xEV-DO Overview Slide 45

Release 0

- Entire Traffic Channel allocated to a single user at any given time.
 - Large packet sizes
 - Suitable for delay-tolerant applications, which can be buffered until there is enough data to fill an entire packet
- Interruptions in transmission due to cell switching are acceptable.
- Provides a PER ~ 1%, irrespective of channel/loading conditions, application.
- Always exploit multi-user diversity.

Revision A

- Serve multiple terminals within a single MAC Layer packet.
 - Accomplish CDM (fractional power allocation and simultaneous transmission) as in IS-2000 by TDM (fractional time allocation within a single packet).
 - Improved packing efficiency allows the sector to support more users.
- Eliminate outages due to cell switching.
- Application adaptive Physical Layer PER.
- Exploit multi-user diversity where applicable.

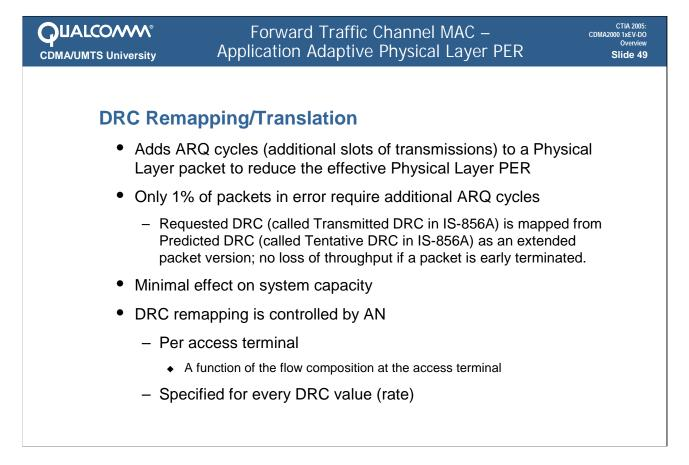


CDMA/UMTS University		affic Channel MAC – S Server Selection	CTIA 2005: CDMA2000 1xEV-DO Overview Slide 47
Release 0		Revision A	
 Steps 		 DSC (Data Source Contro Channel provides early 	ol)
 AT changes D indicate servin change. 		indication of cell switching instant to minimize (or elir service outage for delay-	•
 "From cell" and must detect ch 		sensitive flows.Since serving cell change	
 BSC performs transfer. 	queue	instant is precisely known "From cell" knows exactly when to stop transmission	
Outage		when to stop transmissior "To cell" knows exactly wh to start transmission.	
 AT cannot be packet once B queue transfer 	SC starts	to start transmission.	

CTIA 2005 Forward Traffic Channel MAC -CDMA2000 1xEV-DO Overview **Outage Reduction** CDMA/UMTS University Slide 48 **Revision A** Release 0 Null-rate DRC conversion Minimum data rate of - Null-rate DRC indices are 38.4 kbps. converted to DRC index = 1• Larger outages for (Nominal Rate = 38.4 kbps). terminals in poor channel - Required to minimize outage conditions, such as for terminals in poor channel conditions. requested data rate less Following Null-rate DRC than 38.4 kbps. conversion, terminals in poor channel conditions can also be served using short packets.

Outage Reduction

DRC is the *Data Rate Control* that is sent from the terminal to indicate the current channel conditions.



CDMA/UMTS University	Reverse Traffic Channel MAC	CTIA 2005: CDMA2000 1xEV-DO Overview Slide 50
	T2P Control versus Rate ControlIntra-AT QoS	
	 Multi-flow Reverse Traffic Channel MAC with Token-bucket Based Access Control Sector Load Dependent T2P Allocation Flow-specific Short-term Sector Loading System Stability at High RoT Operation 	
	 Latency Control Centralized Control Explicit Interference Control 	
	MAC Layer ARQ	

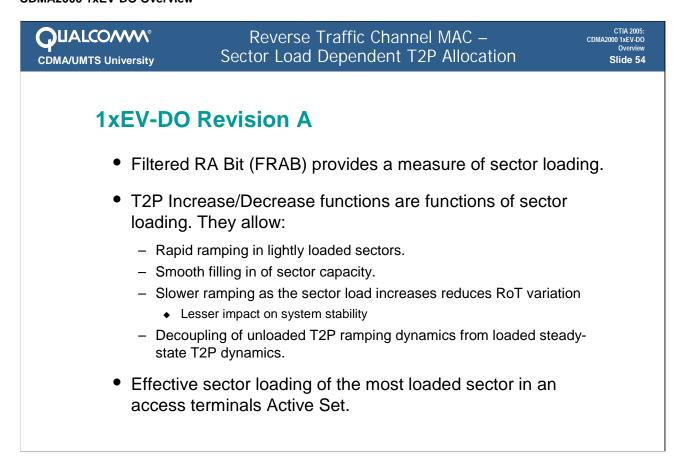
	/erse Traffic Channel MAC – CDMA2000 1642-00 Control Versus Rate Control Slide 51
 1xEV-DO Release 0 Rate used as an indicisector resource usage Rate is the measure contribution of an AT No H-ARQ One-one Rate to T2F T2P constant for entitional for entitional sector resource and the sector resource	 RoT T2P is a more accurate measure of RoT contribution of each flow. H-ARQ and different termination goals; no one-one mapping between Rate and T2P. T2P is a function of latency target and payload size

CDMA/UMTS University

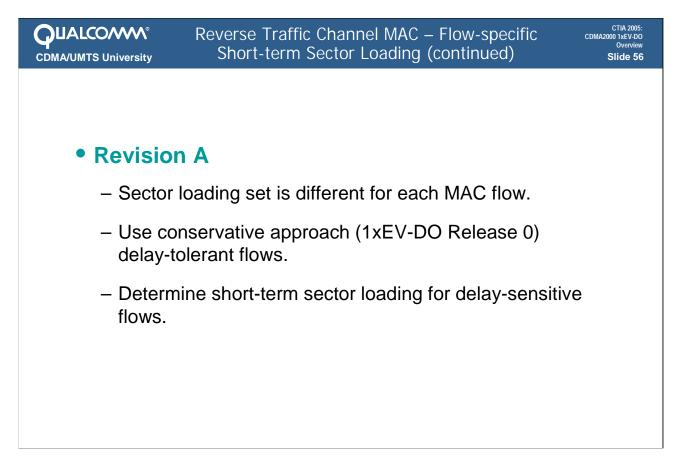
CDMA2000 1xEV-DO Overview

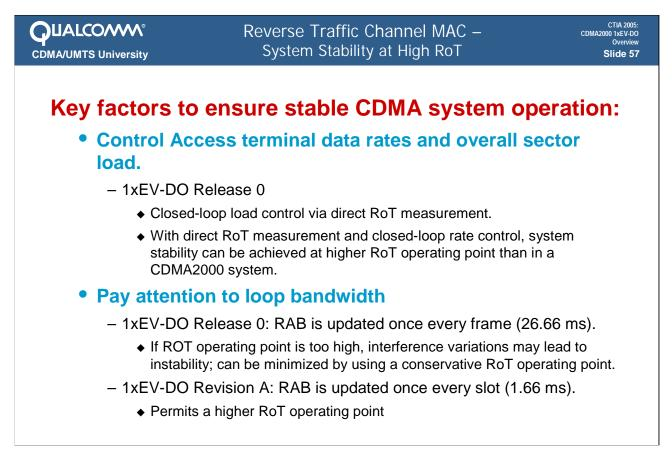
 1xEV-DO Release 0 No Intra-User QoS. All packets transmitted in delay-tolerant mode. Performance of delay-sensitive flows may be affected by presence of delay-tolerant flows. Performance of delay-tolerant glows. Example: Concurrent "ping" and "File Transfer" at AT: "ping delay" is unaffected by presence of File Transfer. Improved performance of bursty data sources. MAC flow priority is a function of the average resource (T2P) used 	CDMA/UMTS University	Reverse Traffic Channel MAC – Intra-AT QoS	CTIA 2005: CDMA2000 1xEV-DO Overview Slide 52
by that flow.	 No Intra-User QoS. All packets transmitted delay-tolerant mode. Performance of dela flows may be affected presence of delay-to 	 Intra-User QoS support Performance of delay flows unaffected by prodelay-tolerant flows. Example: Concurrent "Transfer" at AT: "pingor is unaffected by present Transfer. Improved performance sources. MAC flow priority is a the average resource 	r-sensitive resence of 'ping" and "File delay" nce of File e of bursty data function of
A <i>flow</i> is a source with transmission requirements associated with an application, e.g., videotelephony, VoIP, gaming, Web-browsing, and file transfer.		•	

CDMA/UMTS University	Reverse Traffic Channel MAC – Multi-Flow RTCMAC	CTIA 2005: CDMA2000 1xEV-DO Overview Slide 53
Reverse Traffic Cha	Innel MAC with Token-based Access	s Control
• Merging		
 Rules for merg priorities and s 	ging concurrent flows into a packet, depending on flo sector loading.	w
 Merge flows 	s with non-homogeneous latency targets if network is lightl	ly loaded.
	lay-tolerant flow with a delay-sensitive flow if the delay-tole smitted within a specified time threshold.	erant flow
 Explicit AN con 	ntrol allows modifications.	
• AT power he	adroom	
	ophy: Unless PA headroom is limited, always allocat urces to all flows regardless of flow location.	te the
headroom limi	upport transmission of all flows concurrently due to I tations, priority functions specify precise rules for ar rent flows within an AT.	



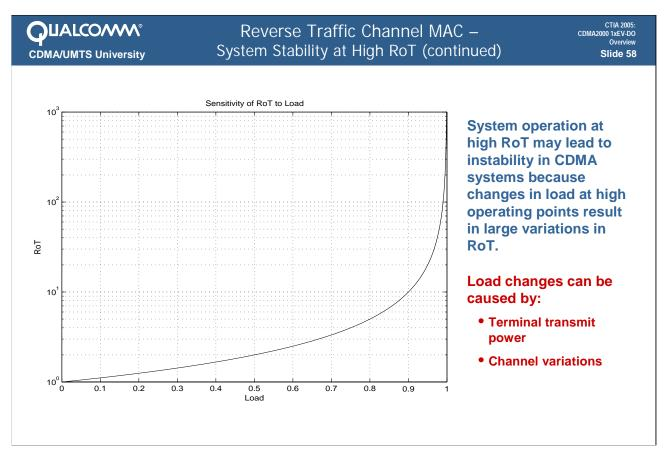


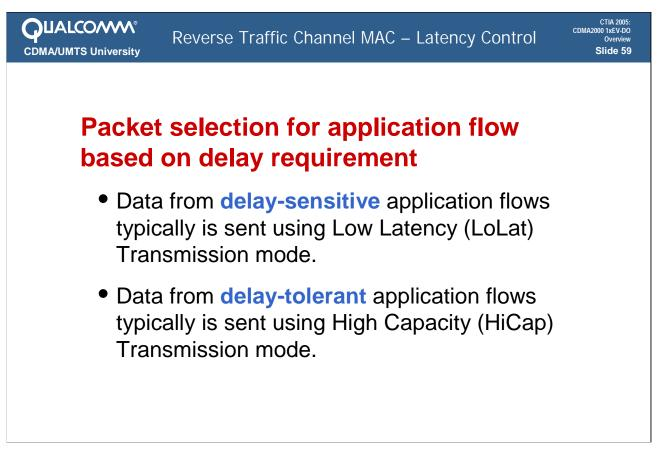




CDMA/UMTS University

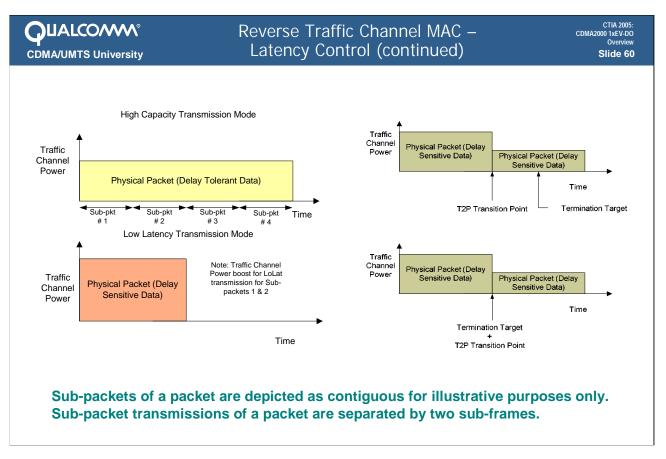
CDMA2000 1xEV-DO Overview





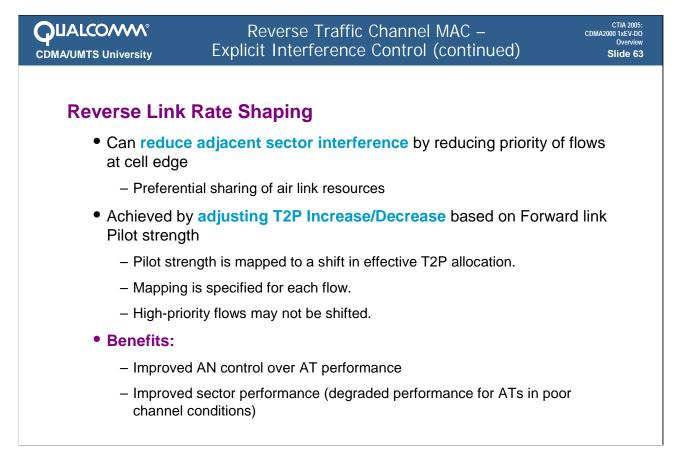
CDMA/UMTS University

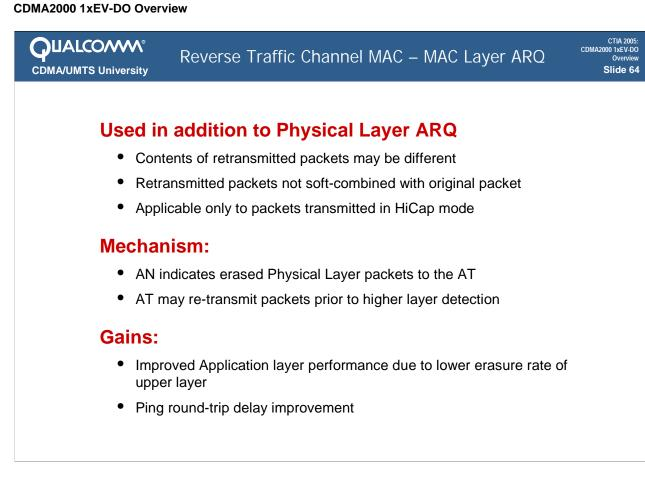
CDMA2000 1xEV-DO Overview



CTIA 2005 Reverse Traffic Channel MAC -CDMA2000 1xEV-DO Overview **Centralized Control** Slide 61 **CDMA/UMTS University** AN can control performance of all flows belonging to an AT using the following tools: 1xEV-DO Release 0 **1xEV-DO Revision A** Per-flow priority functions based on FRAB and Rate transition probabilities • Forward Channel **RA-bit control** RA bit control • Max allowed rate Max allowed TxT2P . Transmission mode • Termination target per payload size for each ٠ transmission mode • Per-flow RA-bit control parameters - sensitivity of a flow to sector loading Rules for conversion of HiCap flow to LoLat flow • Peak rate transmission - allow or disallow peak • rate transmission for ATs capable of transmitting at peak rate **Explicit Request and Grant** • Interference control

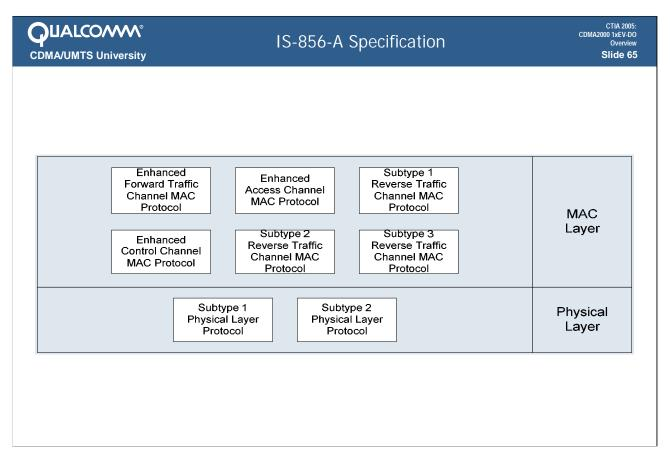
CTIA 2005 Reverse Traffic Channel MAC -CDMA2000 1xEV-DO Overview **Explicit Interference Control** CDMA/UMTS University Slide 62 IS-856 provides the following explicit interference control mechanisms to the AN: **1xEV-DO Revision A** 1xEV-DO Release 0 TxT2Pmax attribute BroadcastRateLimit message PermittedPayload attribute Unicast RateLimit message - Payload size transmitted in sub-frame n is a function of the minimum of payload sizes transmitted in sub-frames n-1, n-2, and n-3 T2PInflow scaling





CDMA/UMTS University

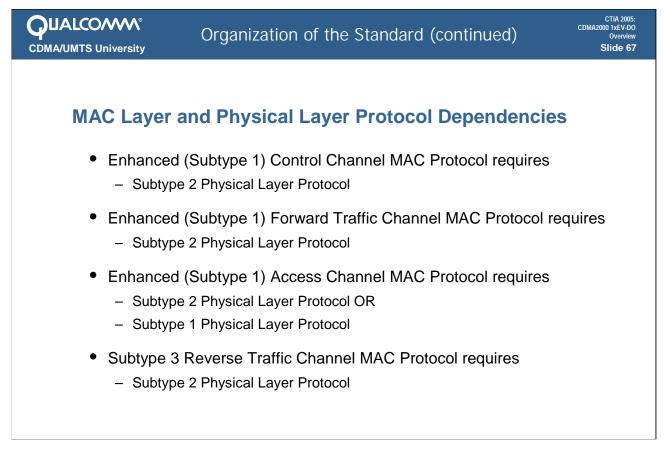
CDMA2000 1xEV-DO Overview

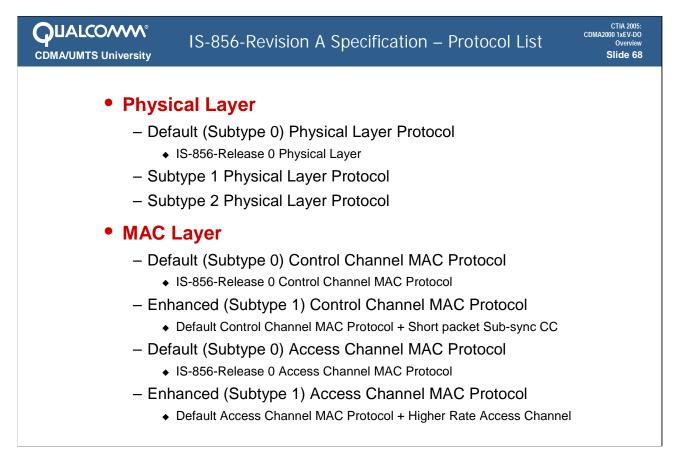


 Organization of the Standard
 Control of the Standard

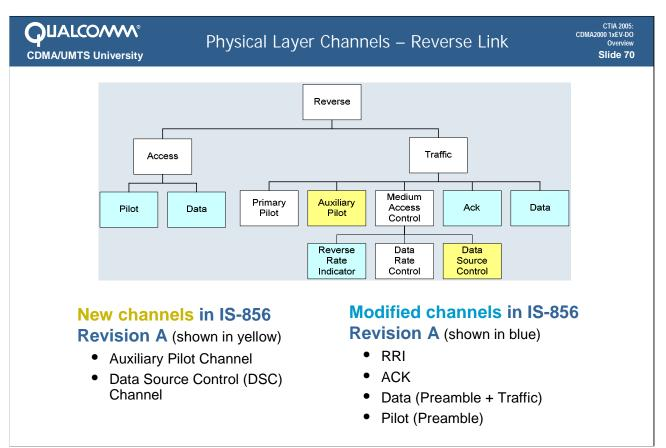
 Stide 66
 Subtype 1 Physical Layer Protocols

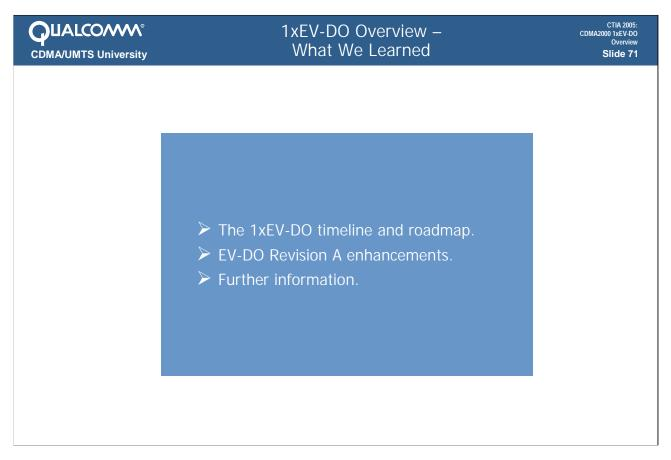
 IS-856-Release 0 Physical Layer
 Support for Enhanced Access Channel MAC Protocol
 Subtype 2 Physical Layer Protocol
 IS-856-Revision A Physical Layer





QUALCONN® CDMA/UMTS University	A Specification – MAC Layer CDMA2000 IXEV-DO Overview Slide 69
 Subtype 0 – IS-856-Release 0 Reve – Default Physical Layer 	erse Traffic Channel MAC Protocol
 Subtype 1 Default Reverse Traffic Subtype 0 and Subtype Transition Probabilities 	
 Subtype 2 IS-856-Revision A Rev Subtype 0 and Subtype 	erse Traffic Channel MAC e 1 Physical Layer
 Subtype 3 IS-856-Revision A Rev Subtype 2 Physical Lag 	erse Traffic Channel MAC yer Protocol





CDMA/UMTS University	References	CTIA 2005: CDMA2000 1xEV-DO Overview Slide 72
 3rd Generation Partnership Proje Specification", C.S20024-A v0.0, 	ect 2 (3GPP2) "cdma2000 High Rate Packet Data Air March 2004.	Interface
[2] 3rd Generation Partnership Proje Specification", C.S20024 v2.0. Or	ect 2 (3GPP2) "cdma2000 High Rate Packet Data Air ctober 2000.	Interface
[3] Rec.ITU-R M.1225 Guidelines fo	or Evaluation of Radio Transmission Technologies for I	MT-2000.
[4] P. Bender, et. al. "CDMA/HDR: A IEEE Communications Magazine	A bandwidth efficient high-speed data service for noma e, vol.38, pp.70-77, July 2000.	adic users,"
	evolution of the cdma2000 Cellular System," <i>Multiacce</i> <i>nunications: Volume 5</i> , Ed. G. Stuber and B. Jabbari, k	•
	of CDMA/HDR a high efficiency high data rate persor Proc. IEEE 51st Vehicular Technology Conference, T	
	pacity Simulation of cdma2000 1xEV Wireless Interne onal Conference on Mobile and Wireless Communicati	
	High-Speed Packet Data in Third Generation Cellular S and Mehmet I. Gurelli - <i>European Wireless Conference</i>	•

CDMA2000 1xEV-DO Overview CTIA 2005 CDMA2000 1xEV-DO Overview References CDMA/UMTS University Slide 73 [9] Eduardo Esteves, "On the Reverse Link Capacity of cdma2000 High Rate Packet Data Systems," ICC, 2002. [10] Nagabhushana T. Sindhushayana and Peter Black, "Forward Link Coding and Modulation Design for cdma2000 1xEV (IS-856)," PIMRC 2002, Lisbon, Portugal, September 2002. [11] Sumantra Chakravarty, Rajesh Pankaj and Eduardo Esteves, "An Algorithm for Reverse Traffic Channel Rate Control for cdma2000 High Rate Packet Data Systems," GLOBECOM2001, San Antonio, TX, November, 2001. [12] Peter J. Black and Qiang Wu, "Link Budget of cdma2000 1xEV-DO Wireless Internet Access System," PIMRC 2002 (Communication Theory: 3G/4G Technologies), September, 2001. [13] 3GPP2 TSG-C WG3, 1xEV-DO Evaluation Methodology, 3GPP2 TSG-C Contribution C30-20031002-004, October, 2004. [14] Jitendra Padhye, Victor Firoiu, Don Towsley, Jim Kurose, "Modeling TCP Throughput: A Simple Model and its Empirical Validation," ACM SIGCOMM, 1998. [15] Jani Lakkakorpi, Andreas Heiner, Jussi Ruutu, Nokia Research Center, "Measurement and characterization of Internet gaming traffic," 3GPP2-C30-20030113-023A. [16] Qiang Wu and Eduardo Esteves, Chapter 4, "Advances in 3G Enhanced Technologies for Wireless Communications," editors Jiangzhou Wang and Tung- Sang N, March, 2002.



Summary

Several interesting presentations available at:

www.cdg.org/news/events/CDMASeminar/050208_VoIP_Summit/index.asp